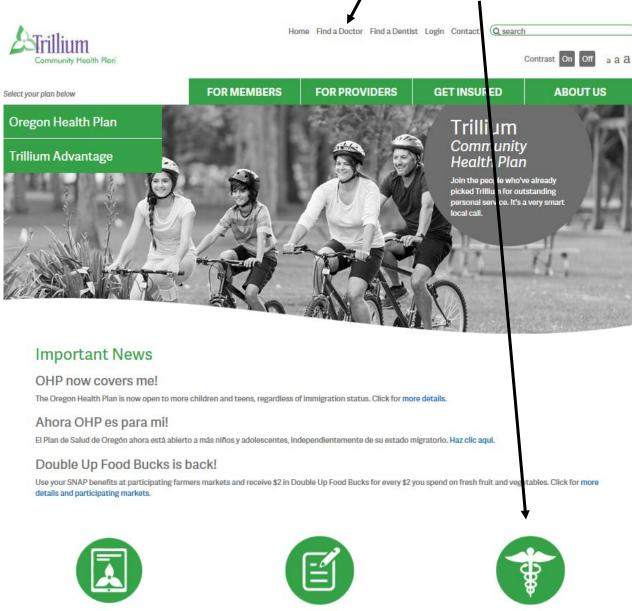


Find a Provider Step-by-Step Guide

On the TrilliumOHP.com home page, click on the Find a Provider links.



The Trillium Experience The source for the latest stories about how Trillium is

creating a healthier Oregon.



Get Covered

Get more information on the health coverage we provide and how to enroll with Trillium.


Find a Provider

Finding a provider is quick and easy with our interactive tool. Search for Primary Care Providers, hospitals, pharmacies and more.

1-541-485-2155 | TTY: 711 | TrilliumOHP.com **UO Riverfront Research Park** 1800 Millrace Eugene, OR 97403



When the next page displays, click **Search Now**.





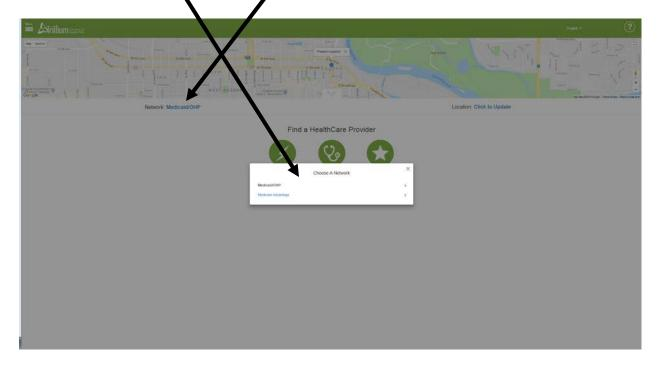
To find a provider near where you live, either click on **Use My Current Location or** update your **Address** or **Zip Code** or **County + State**.





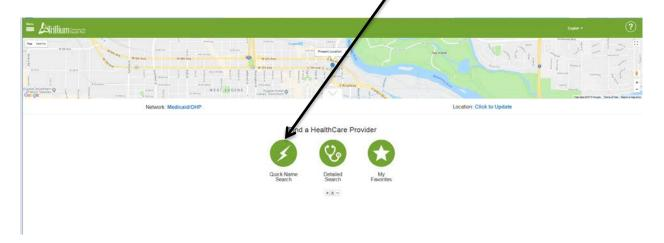
After the next page is fully loaded, click the **Network** link.

A **dropdown box** will then appear, either Mcdicaid/OHP or Medicare Advantage, depending on the program of the person you are searching for. For example, if you are searching for a doctor for yourself, and you are on Trilliam Advantage choose Medicare Advantage. Or, if you are searching for a doctor for your child, and he or she is on Trillium OHP, choose Medicaid/OHP.

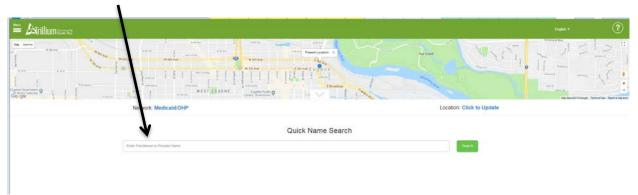




After the next page is fully loaded, click the **Quick Name Search** to search by entering the Practitioner or Provider Name.

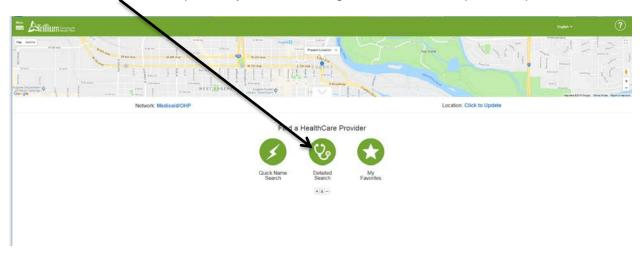


Enter the **Practitioner** or **Provider Name** and click **Search**.

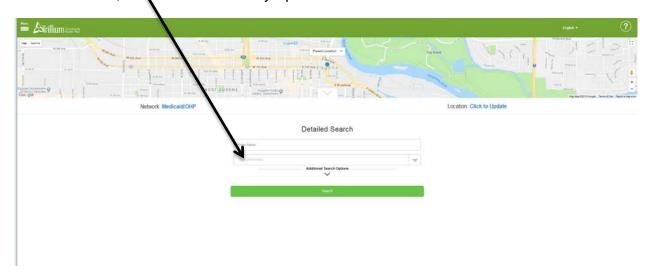




Click the **Detailed Search** option if you are looking for a doctor, hospital or specialist.

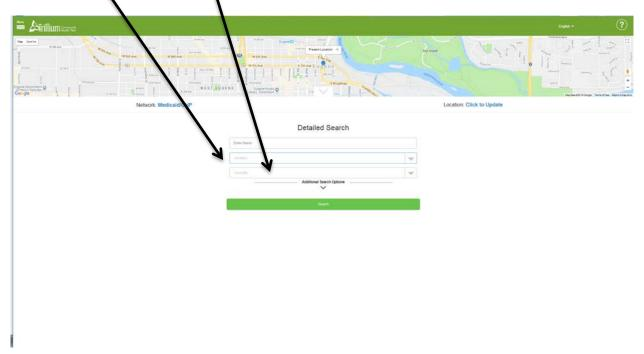


Click on **Type of Provider** to find Primary Medical Provider, Hospital, Dental, Specialist, Behavioral Health, Clinic and Pharmacy options.



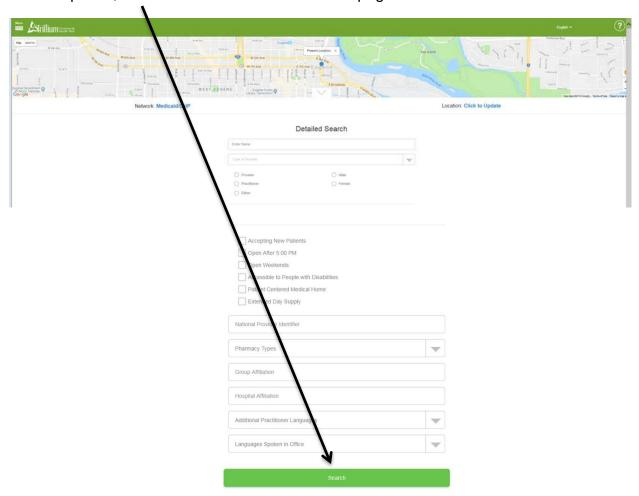


Choose **Ancillary** and the **Specialty** when you are looking for laboratories, durable medical equipment, home health or other types of providers.



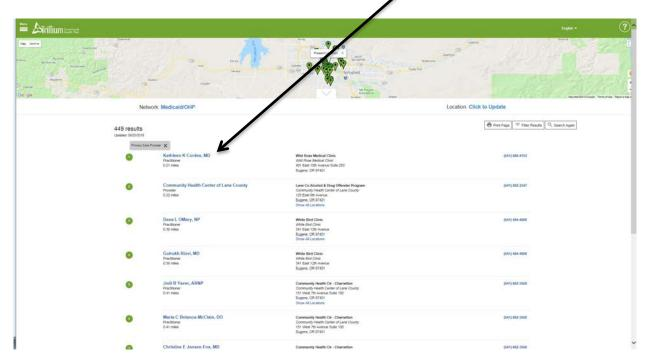


When you click on **Additional Search Options**, you can narrow your search by choosing such things as the doctor's gender, languages spoken and other preferences. You can also select to view only those providers that are accepting new patients. After you are done entering all search options, click **Search** at the bottom of the page.



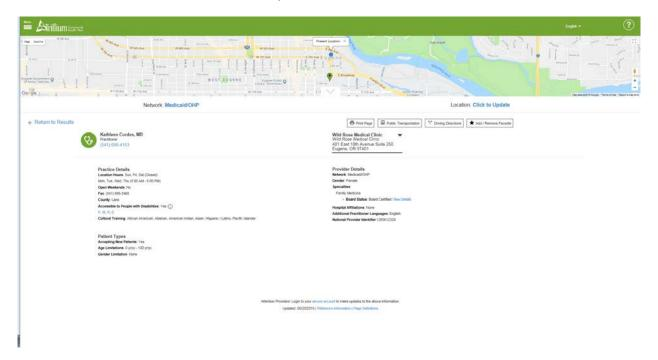


A new page will load with a map showing the providers that fit your selections. You can also narrow down your search using a filter. To learn more about one of the listings, click on the blue bolded name.





A new page will load with more information about your selection. You can also switch addresses to see more locations for the provider.





To print this information, click the **printer icon/button** underneath the map. Then follow the normal printing process for your computer. \

